Analysis Report

Savage Enterprises

Sample 240-010522-260


Lemon Jack

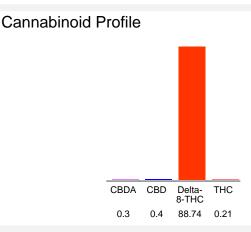
Sample Submitted: 01-05-2022; Report Date: 01-07-2022

Lemon Jack

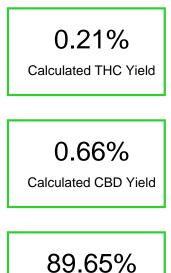
Distillate

Chromatogram





Cannabinoid Profile by HPLC



Total Cannabinoids

Cannabinoid	% wt	mg/g
CBDA	0.3	3.0
CBD	0.4	4.0
Delta-8-THC	88.74	887.4
THC	0.21	2.1
Total Cannabinoids	89.65	896.5
Calculated THC Yield	0.21	2.10
Calculated CBD Yield	0.66	6.63
Calculated Maximum THC Yield = THC + 0.877 * THCA		
Calculated Maximum CBD Yield = CBD + 0.877 * CBDA		

Marin Analytics, LLC 250 Bel Marin Keys Blvd, Suite D4 Novato, CA 94949

415-936-6477 / sarabiancalana1@gmail.com

Dara Biancald

Sara Biancalana Chief Scientist

This sample has been tested by Marin Analytics, LLC using valid testing methodologies and a quality system. Values reported relate only to the sample tested. Marin Analytics, LLC makes no claims as to the efficacy, safety or other risks associated with any detected or non-detected levels of any compounds reported herein. This Certificate shall not be reproduced except in full, without the written approval of Marin Analytics, LLC.